

Closing date for admissions: 15 January 2023



Contents

(

6-39



Foreword



I am delighted to introduce this guide to primary schools in Royal Greenwich. Please take the time to read the information carefully, as it will help you to navigate through the admission application process, national offer day and beyond.

Children continue to have the very best start to their education in Royal Greenwich. Our primary schools are key to this success; with the overwhelming majority judged 'Good' or 'Outstanding' by Ofsted, the overall effectiveness of our primary schools continues to be of a very high standard. This recognises not only the teaching and academic achievements of our primary schools, but the talents and skills that pupils develop to ensure that they succeed throughout their school careers.

As a parent or carer, you rightly want the very best education for your child – an environment that inspires and nurtures children as individuals and an education that build on talents and skills. I am certain that you will find this in a Royal Greenwich primary school.

Councillor Matt MorrowCabinet Member for Children and Young People

35

EASTERN W

57b 57a

SHOOTERS HILL ROAD

39

53a

10 50

BLACKHEATH ROAD

SHOOTERS HILL ROAD

Finding a school

A map showing where all the local schools are located

- Alderwood School
- 2 Alexander McLeod School
- 3a Bannockburn School High Street site
- 3b Bannockburn School Manorway site
- 4 Bishop John Robinson CE School
- 5 Boxgrove School
- 6 Brooklands School
- Cardwell School
- 8 Charlton Manor School
- 9 Cherry Orchard School
- 10 Christ Church CE School (SEI0)
- Christ Church CE
- School (SE18) (12) Conway School
- Deansfield School
- 14 De Lucy School
- 15 Discovery School
- 6 Ealdham School
- Fglinton School
- 18 Eltham CE School
- 19 Fossdene School
- 20 Foxfield School
- 21 Gallions Mount School
- 22 Gordon School
- Greenacres School
- 24 Greenslade School

- 25 Haimo School
- 26 Halstow School

- Thamesmead site
- 32a Invicta School
- 32b Invicta School Invicta Road site
- 33a James Wolfe School Randall Place site
- 33b James Wolfe School Royal Hill site
- 34 Kidbrooke Park School
- 35 Linton Mead School
- Meridian School
- 37 Middle Park School
- 38 Millennium School

- 27 Hawksmoor School
- 28 Henwick School
- ^{29a} Heronsgate School Royal Arsenal site
- 29b Heronsgate School
- 30 Holy Family RC School
- I Horn Park School 42 Nightingale School
 - 43 Notre Dame RC School Benbow Street site
 - 44 Our Lady of Grace RC School

39 Montbelle School

41 Mulgrave School

40 Morden Mount School

- 45a Plumcroft School Plum Lane site
- 45b Plumcroft School Vincent Road site
- 46 Rockliffe Manor School
- 47 Sherington School
- 48 South Rise School
- St Alfege with St Peter's CE School
- 50 St Joseph's RC School



SHOOTERS HILL

Woolwich Arsenal 45b

RC School 52 St Margaret's CE School

- 53a St Mary Magdalene CE
- School Peninsula site
- 53b St Mary Magdalene CE School Woolwich site
- 54 St Mary's RC School
- 55 St Patrick's RC School
- 56 St Peter's RC School
- 57a St Thomas a Becket RC School Eynsham Drive site
- 57b St Thomas a Becket RC School Mottisfont Road site
- 58 St Thomas More RC School
- 59 Thorntree School
- 60 Timbercroft School
- 61a Windrush School Charlton site
- 61b Windrush School Thamesmead site
- 62 Wingfield School 63 Woodhill School
- 64 Wyborne School

Introduction

About this booklet

This booklet provides useful information on Royal Greenwich primary schools and services. It shows you how to apply for a Reception place if your child was born between 1 September 2018 and 31 August 2019, and is due to start primary school in September 2023.

You can apply online from I September 2022 by visiting royalgreenwich.gov.uk/admissions or eadmissions.org.uk. The closing date I5 January 2023. Please make sure you apply by this date to ensure that you receive an offer of a school place for your child on National Offer Day on Monday, I7 April 2023. If you submit a late application without good cause, you will receive the outcome after this date.

In this booklet, details are provided on the number of places available at each primary school in the borough, as well as information on how offer decisions are made if more applications are received than the number of places available.

If you would like your child to attend Reception at the same school that they are attending nursery, you must still apply for a Reception place. This is because children do not transfer automatically from nursery to Reception. You must also apply if you have an older child already attending the primary school.

If your child attends an out-borough infant school (for children aged between 4 and 7) you need to apply for a place in a junior school in the same way as those applying for a Reception place.

This booklet also provides information on in-year applications for a primary school place in Royal Greenwich schools for those who have recently moved into the area or are about to do so, and those who would want to transfer their children from one primary school to another during the 2022/23 school year.

The primary co-ordinated admissions scheme

All London boroughs, including Royal Greenwich work together to deliver a co-ordinated admissions process for children moving to Reception or junior school every year. Details of the Pan London Co-ordinated Admissions Scheme for 2023/24 can be found on our website at Pan-London Co-ordinated Admissions Scheme 2023-24 | Royal Borough of Greenwich (royalgreenwich.gov.uk).

As a Royal Greenwich resident, you can apply for a Reception place in any state funded primary school within and outside the borough. You are able to express a preference for up to six primary schools on the Common Application Form (CAF) available online at royalgreenwich.gov.uk/admissions or eadmissions.org.uk from 1 September 2022. Paper applications will only be made available to those who are unable to apply online. Please refer to the Admissions Process section of this booklet on page 60 for further details.



Primary Schools

In Royal Greenwich

School contact details and place information



Alderwood School

Rainham Close | SE9 2HJ | 020 8850 6841

alderwood.greenwich.sch.uk Executive Headteacher: Jo Gordon

Age range: 3-11 No nursery provision Reception places: 30

The school has a Children's Centre providing information, health services and support for local families with young children. For further information, please call **020 8850 5927**.

The school also has Designated Specialist Provision (DSP) for children with autistic spectrum disorder. For further details, please contact our SEND Assessment and Review Service at special-needs@royalgreenwich.gov.uk or on 020 8921 8029.

Applications to Alderwood School for entry 2022

	Total
Places available	30
Applications received	55
Distance of last offer (m)	8701

Physical Accessibility Partial physical access

There are ramps to the school entrance.

There is a lift to the first floor of the Children's

Centre and a wheelchair lift. There are hand rails on all stairs and three accessible toilets.

Alexander McLeod School

Fuchsia Street | SE2 0QS | 020 83 | 1 2266

alexmcleod.org.uk

Headteacher: Mohamed Mustafa

Age range: 5-11
No nursery provision
Reception places: 90

Applications to Alexander McLeod School for entry 2022

	Total
Places available	90
Applications received	137
Distance of last offer (m)	9768

Physical Accessibility Full physical access

There are wheelchair ramps in the annexe and on the ground floor.

The school has bandwils on the stail.

The school has handrails on the stairs, plus high visibility paint. There are accessible toilets and washing facilities on the ground floor and an accessible toilet in the annexe.

Bannockburn School

This school is split over two sites.

High Street site

Plumstead High Street | SE18 1HE | 020 8854 2169

Manorway site

Church Manorway | SE2 0HY |

020 83 17 5937

bannock burnprimary school.com

Headteacher: Rachel Ford

Age range: 3-11 Nursery provision Reception places: 120

Applications to Bannockburn School for entry 2022

	Total
Places available	120
Applications received	264
Distance of last offer (m)	5779

Physical Accessibility

High Street site

Limited physical access

There is a ramp to the Reception playground. There is partial access to toilets on the ground floor level and a changing area in the toilet block.

Manorway site

Partial physical access

There are ramps to the school entrance. There is a lift which has access to three floors. There are hand rails on all stairs and an accessible toilet on each of the three levels.

Bishop John Robinson CE School

Hoveton Road | SE28 8LW | 020 83 10 9 160

bishopjohnrobinsonprimary.co.uk Headteacher: Matthew Harris

Age range: 3-11 Nursery provision Reception places: 30

Applications to Bishop John Robinson CE School for entry 2022

	Total
Places available	30
Applications received	60
Distance of last offer (m)	1187.98

Physical Accessibility Partial physical access

The building is on one level but there are steps into some classrooms, however there are ramps where necessary. There is one accessible toilet, handrails and a help alarm..

Supplementary information form

You need to complete a supplementary information form in addition to the common application form.



Boxgrove School

Boxgrove Road | SE2 9|P | 020 8310 1912

boxgrove.greenwich.sch.uk

Executive Headteacher: Holly Broughton

Age range: 3-11 Nursery provision Reception places: 60

The school has a Designated Specialist Provision (DSP) for children with autistic spectrum disorder. For further details, please contact our SEND Assessment and Review Service at special-needs@ royalgreenwich.gov.uk or on 020 8921 8029.

Applications to Boxgrove School for entry 2022

	Total
Places available	60
Applications received	142
Distance of last offer (m)	4876

Physical Accessibility Partial physical access

and ramps where needed.



Brooklands School

Medebourne Close | SE3 9AB |

020 8852 8210

brooklandsschool.org.uk

Headteacher: Siobhan Adams

Age range: 3-11 Nursery provision Reception places: 30

Applications to Brooklands School for entry 2022

	Total
Places available	30
Applications received	132
Distance of last offer (m)	5061

Physical Accessibility Limited physical access

The school has external access to all Key Stage 1.



Cardwell School

Frances Street | SE18 5LP | 020 8854 1051

cardwellschool.co.uk

Executive Headteacher: Lisa Lazell

Age range: 3-11 Nursery provision Reception places: 60

The school offers Children's Centre services providing free early learning places for two year olds and information, health services and support for local families with young children. For further information, please call 020 8854 7342.

Applications to Cardwell School for entry 2022

	Total
Places available	60
Applications received	168
Distance of last offer (m)	576

Physical Accessibility Partial physical access

The school is on varying levels and has one raised floor. There are hand rails and three accessible toilets.

Charlton Manor School

Indus Road | SE7 7EF | 020 8856 6525

charltonmanorprimary.co.uk Headteacher: Tim Baker

Age range: 3-11 Nursery provision Reception places: 60

Applications to Charlton Manor School for entry 2022

	Total
Places available	60
Applications received	150
Distance of last offer (m)	2870

Physical Accessibility Limited physical access

There is access to the ground floor only via a ramp. The school has an accessible toilet with washing facilities.



Cherry Orchard School

Rectory Field Crescent | SE7 7DG | 020 8856 6766

cherryorchardschool.org.uk

Executive Headteacher: Maria Hill

Age range: 3-11 Nursery provision Reception places: 30

Applications to Cherry Orchard School for entry 2022

	Total
Places available	30
Applications received	123
Distance of last offer (m)	4594

Physical Accessibility Full physical access

The school is a single storey building with no stairs. There is a hygiene suite with an electric hoist and accessible toilet facilities. There is access to a washing machine for limited use in the nursery.

Christ Church CE School (SE10)

In federation with St Mary

Magdalene CE School

Commerell Street | SEI0 0DZ |

020 8858 3974

koinoniafederation.com

Federation Executive Co-Headteachers: Claire Harrison and Victoria Wainright

Age range: 4-11 No nursery provision Reception places: 30

Applications to Christ Church CE School (SE10) for entry 2022

	Total
Places available	30
Applications received	114
Distance of last offer (m)	321.17

Physical Accessibility Partial physical access

There is an accessible toilet on the ground floor and a ramp with handrails at the main entrance.

Supplementary information form

12

You need to complete a supplementary information form in addition to the common application form.

Christ Church CE School (SE18)

Shooters Hill Road | SE18 3RS | 020 8856 4513

ccshprimary.org.uk

Headteacher: Anne-Marie Bahlol

Age range: 4-11 No nursery provision Reception places: 30

Applications to Christ Church CE School (SE18) for entry 2022

	Total
Places available	30
Applications received	118
Distance of last offer (m)	766.19

Physical Accessibility Partial physical access

The school is on a multi-level site, with accommodation on all levels.
Classrooms, playgrounds and school office are accessible using steps, ramps and lifts.

Supplementary information form

You need to complete a supplementary information form in addition to the common application form.

Conway School

Gallosson Road | SE18 | QY | 020 8854 0897

conwayprimaryschool.co.uk

Headteacher: Yalini Carlsson-Ruban

Age range: 2-11 Nursery provision Reception places: 60

Applications to Conway School for entry 2022

	Total
Places available	60
Applications received	138
Distance of last offer (m)	6056

Physical Accessibility Limited physical access

There is an accessible toilet on the ground floor and ramp access to the main office.



Deansfield School

Dairsie Road | SE9 TXP |
020 8850 T218
deansfield.greenwich.sch.uk
Executive Headteacher: Jo Gordon

Age range: 3-11 Nursery provision Reception places: 60

Applications to Deansfield School for entry 2022

	Total
Places available	60
Applications received	227
Distance of last offer (m)	458

Physical Accessibility Partial physical access

The school has wheelchair ramps and handrails. There are accessible toilets and washing facilities.

De Lucy School

Cookhill Road | SE2 9PD | 020 83 10 5290

delucyprimaryschool.co.uk Headteacher: Kerry Lodge

Age range: 3-11 Nursery provision Reception places: 60

Applications to De Lucy School for entry 2022

	Total
Places available	60
Applications received	76
Distance of last offer (m)	892

Physical Accessibility Full physical access

14

The school has a lift for disabled access. All entrances have wheelchair ramps with the exception of the Foundation Stage Unit (the school would be able to provide ramp facilities if required). The school has accessible toilet facilities which include a toilet and grab rails.

Discovery School

Battery Road | SE28 0JN | 020 8855 2470

discovery.greenwich.sch.uk Headteacher: Sarah Harvey

Age range: 2-11 Nursery provision Reception places: 90*

*A variation from 90 to 60 places is being requested.

The school has a Children's Centre providing integrated early education and childcare, information, health services and support for local families with young children. For further information, please contact the school. The school also has Designated Specialist Provision (DSP) for children with autistic spectrum disorder. For further details, please contact our SEND Assessment and Review Service at special-needs@royalgreenwich.gov.uk or on 020 8921 8029.

Applications to Discovery School for entry 2022

	Total
Places available	90
Applications received	162
Distance of last offer (m)	5826

Physical Accessibility Full physical access

The school is fully accessible.

Ealdham School

Ealdham Square | SE9 6BP | 020 8850 5484

ealdhamprimary.org.uk

Headteacher: Christian York

Age range: 3-11 Nursery provision Reception places: 60

Applications to Ealdham School for entry 2022

	Total
Places available	60
Applications received	87
Distance of last offer (m)	10218

Physical Accessibility Limited physical access

The school has an accessible toilet and a shower room. The ground floor is accessible. There are ramps to the main entrance and from the hall to the playground.





Eglinton School

Paget Rise | SE18 3PY | 020 8854 6917

eglinton-royalgreenwich.co.uk Executive Headteacher: Lisa Lazell

Age range: 2-11 Nursery provision Reception places: 60

The school has a Children's Centre providing information, health services and support for local families with young children. Extended day provision is available from 8am to 6pm daily during term time. For further information, please call 020 8331 0374.

Applications to Eglinton School for entry 2022

	Total
Places available	60
Applications received	117
Distance of last offer (m)	2269

Physical Accessibility Partial physical access

There is a lift to the nursery area and ramp access to both buildings. The ground floor of the primary school is accessible. There are three accessible toilets.

Eltham CE School

Roper Street | SE9 | TR | 020 8850 | 1528

elthamcoeschool.co.uk

Acting Headteacher: Matthew Wills

Age range: 3-11 Nursery provision Reception places: 60

Applications to Eltham CE School for entry 2022

	Total
Places available	60
Applications received	228

Physical Accessibility Full physical access

There is a lift to the first floor. The school is accessible to wheelchair users.

Supplementary information form

You need to complete a supplementary information form in addition to the common application form.

Fossdene School

Victoria Way | SE7 7NQ | 020 8858 5585

fossdene. green wich. sch. uk

Executive Headteacher: Maria Hill

Age range: 3-11 Nursery provision Reception places: 60

Applications to Fossdene School for entry 2022

	Total
Places available	60
Applications received	128
Distance of last offer (m)	2851

Physical Accessibility Limited physical access

The school has limited access. There is a wheelchair ramp to the lower hall.

Foxfield School

Sandbach Place | SE | 8 7EX | 020 3260 7500

foxfield.org.uk

Co-Headteachers: Megan Minnett and

Tatum Sharp Age range: 3-11 Nursery provision Reception places: 90

The school has Designated Specialist Provision (DSP) for children with autistic spectrum disorder. For further details, please contact our SEND Assessment and Review Service at

special-needs@royalgreenwich.gov.uk or on 020 8921 8029.

Applications to Foxfield School for entry 2022

	Total
Places available	90
Applications received	396
Distance of last offer (m)	601

Physical Accessibility Full physical access

There is lift access to all floors, level access to the ground floor





Gallions Mount School

Purrett Road | SE18 IJR | 020 8854 2691

gallionsmount.greenwich.sch.uk

Headteacher: Sue Slack

Age range: 3-11 Nursery provision Reception places: 30

Applications to Gallions Mount School for entry 2022

	Total
Places available	30
Applications received	95
Distance of last offer (m)	625

Physical Accessibility Limited physical access

The school is not accessible for wheelchair users and has no specialist facilities.



18

Gordon School

Grangehill Road | SE9 | QG | 020 8850 5486

gordonprimary.co.uk

Headteacher: Jason Taylor

Age range: 3-11 Nursery provision Reception places: 60

Applications to Gordon School for entry 2022

	Total
Places available	60
Applications received	189
Distance of last offer (m)	1127

Physical Accessibility Limited physical access

The school has limited access only.

There is a separate sports hall with an accessible toilet and a shower facility.

Greenacres School

Witherston Way | SE9 3JN | 020 8857 4965

greenacres.org.uk

Co-Headteachers: Joanne Wilkinson-Tabi

Age range: 2-11 Nursery provision Reception places: 30

The school has a Children's Centre providing information, health services and support for local families with young children. The school also has a family learning centre. For further information, please call 020 8860 0186. The school also has Designated Specialist Provision (DSP) for children with developmental language disorder. This can only be accessed via Greenwich Send.

For further details, please contact our SEND Assessment and Review Service at special-needs@royalgreenwich.gov.uk or on 020 8921 8029.

Applications to Greenacres School for entry 2022

	Total
Places available	30
Applications received	80
Distance of last offer (m)	8244

Physical Accessibility Partial physical access

The school has a lift giving access to the ICT suite and some meeting rooms.

There are three accessible toilets (on the ground floor of the school and in the Children's Centre).

Greenslade School

Erindale | SE18 2QQ | 020 8316 6847

greensladeprimary.org.uk Headteacher: David Ashley

Age range: 3-11 Nursery provision Reception places: 30

Applications to Greenslade School for entry 2022

	Total
Places available	30
Applications received	132
Distance of last offer (m)	633

Physical Accessibility Limited physical access







Haimo School

Haimo Road | SE9 6DY | 020 8850 4911

haimoprimaryschool.co.uk Headteacher: Kate Barnes

Age range: 3-11 Nursery provision Reception places: 60

Applications to Haimo School for entry 2022

	Total
Places available	60
Applications received	128
Distance of last offer (m)	23627

Physical Accessibility Full physical access

The school is single storey with full wheelchair access. There is an accessible toilet with a hoist and hand rail.

Halstow School

Halstow Road | SE10 0LD | 020 8858 2767

halstow.greenwich.sch.uk Headteacher: Tom Gray

Age range: 4-11
No nursery provision
Reception places: 60

Applications to Halstow School for entry 2022

	Total
Places available	60
Applications received	291
Distance of last offer (m)	410

Physical Accessibility Limited physical access

Only the ground floor is accessible to wheelchair users. The school has a changing area for children with disabilities.

Hawksmoor School

Bentham Road | SE28 8AS | 020 83 10 2140

hawksmoor.greenwich.sch.uk Head of School: James Thompson

Age range: 5-11 No Nursery provision Reception places: 90

Applications to Hawksmoor School for entry 2022

	Total
Places available	90
Applications received	109
Distance of last offer (m)	1746

Physical Accessibility Partial physical access

The school is all on one level. There are ramps and handrails but some narrow corridors and a limited hygiene area. There is one accessible toilet.

Henwick School

Henwick Road | SE9 6NZ | 020 8856 8627

henwickprimary.co.uk

Executive Headteacher: Lisa Lazell

Acting Co-Headteachers: Claire Lotrie and

Katarzyna Fowle Age range: 3-11 Nursery provision Reception places: 60

Applications to Henwick School for entry 2022

	Total
Places available	60
Applications received	102
Distance of last offer (m)	4012

Physical Accessibility Limited physical access

There is access to the ground floor only with a ramp at the main gate. The dining hall is in a separate building with steps to the entrance. The school does not have a designated toilet facility for wheelchair access.



Heronsgate School

This school is split over two sites.

Royal Arsenal site

Burrage Grove | SE18 7LJ |

020 8836 9636

Thamesmead site

Whinchat Road | SE28 0EA |

020 83 17 0809

heronsgate.greenwich.sch.uk

Executive Headteacher: Steve Harris

Age range: 3-11 Nursery provision Reception places: 120

Applications to Heronsgate School for entry 2022

	Total
Places available	120
Applications received	270
Distance of last offer (m)	4259

Physical Accessibility

Royal Arsenal site

Full physical access

The school has a lift and wheelchair ramps. There are three accessible toilets

Thamesmead site

Partial physical access

There is level access to the ground floor and nursery and a lift to the first floor.

Holy Family RC School

Tudway Road | SE3 9YX | 020 8856 2708

hfprimary.org

Headteacher: Amanda Weaver

Age range: 3-11 Nursery provision Reception places: 30

Applications to Holy Family RC School for entry 2022

	Total
Places available	30
Applications received	34

Physical Accessibility Partial physical access

There are steps up to the school entrance and so wheelchair users would need to use the ramp in the car park to access the building. The school has accessible toilets, washing facilities and a shower.

Supplementary information form

You need to complete a supplementary information form in addition to the common application form.

Horn Park School

Alnwick Road | SE12 9BT |

020 8857 5003

hornpark.greenwich.sch.uk Headteacher: Michelle Bernard

Age range: 3-11 Nursery provision Reception places: 60

Applications to Horn park School for entry 2022

	Total
Places available	60
Applications received	77
Distance of last offer (m)	1936

Physical Accessibility Full physical access

The school is accessible to wheelchair users. There is a lift, handrails and a hoist. There is also a disabled parking bay.

Invicta School

This school is split over two sites.

Blackheath site

Invicta Road | SE3 7HE |

020 8858 383 I

Deptford site

Benbow Street | SE8 3HD |

020 8692 9157

invictaprimaryschool.org.uk Headteacher: Vicki Cuff

Age range: 3-11

Nursery provision: Blackheath site

Reception places: 120

Applications to Invicta School for entry 2022

Blackheath site	Total
Places available	60
Applications received	260
Distance of last offer (m)	1060

Deptford site	Total
Places available	60
Applications received	150
Distance of last offer (m)	1141

Physical Accessibility

Blackheath site

Full physical access

The site is all on one level. The school has yellow hand rails for visual impairment and wheelchair ramps.

Deptford site

Full physical access

The school has accessible toilets and a hygiene suite.



James Wolfe School

This school is split over two sites.

Randall Place site

Randall Place | SE10 9LA |

Royal Hill site

Royal Hill | SE10 8RZ |

020 8858 2472

jameswolfe.greenwich.sch.uk

Executive Headteacher: Steve Harris

Age range: 3-11 Nursery provision Reception places: 120

The Randall Place site has Designated Specialist Provision (DSP) for children with hearing impairment. For further details, please contact our SEND Assessment and Review Service at special-needs@royalgreenwich.gov.uk or on 020 8921 8029.

Applications to James Wolfe School for entry 2022

	Total
Places available	120
Applications received	259
Distance of last offer (m)	5221

Physical Accessibility

Randall Place site

Partial physical access

There are wheelchair ramps and additional handrails on the stairs, plus bright lighting and light-coloured walls. The school has some acoustically panelled classrooms for children with a hearing impairment. Royal Hill site

Full physical access

This site is fully accessible. The front entrance is ramped. There is a designated lift to all main teaching floors and a hygiene suite with accessible toilets.

Kidbrooke Park School

Holburne Road | SE3 8JG | 020 8856 8315

kidbrookepark.greenwich.sch.uk

Executive Headteacher: Holly Broughton

Age range: 5-11 Nursery provision Reception places: 60

Applications to Kidbrooke Park School for entry 2022

	Total
Places available	60
Applications received	102
Distance of last offer (m)	12356

Physical Accessibility Full physical access

The school is fully accessible with disabled parking.



Linton Mead School

Central Way | SE28 8DT | 020 8310 1902

lintonmead.org.uk

Headteacher: Sarah Critchell

Age range: 3-11 Nursery provision Reception places: 60

Applications to Linton Mead School for entry 2022

	Total
Places available	60
Applications received	84
Distance of last offer (m)	1535

Physical Accessibility Full physical access

The school has a two-person lift and ramps in the playground. There is a hygiene suite and separate accessible toilet.



Meridian School

Old Woolwich Road | SE10 9NY | 020 8858 3572

meridian.greenwich.sch.uk Headteacher: Jo Graham

Age range: 3-11 Nursery provision Reception places: 30

The school has Designated Specialist Provision (DSP) for children with hearing impairment. For further details, please contact our SEND Assessment and Review Service at special-needs@royalgreenwich. gov.uk or on 020 8921 8029.

Applications to Meridian School for entry 2022

	Total
Places available	30
Applications received	182
Distance of last offer (m)	697

Physical Accessibility Limited physical access

Classrooms are on three floors with a studio on the roof and no lift. There is limited disabled access on the ground floor with an accessible toilet, washing facilities and a shower.

Middle Park School

Middle Park Avenue | SE9 5RX | 020 8850 8747

middlepark.co.uk

Headteacher: Donna Adkinson

Age range: 3-11
Nursery provision
Reception places: 60

Applications to Middle Park School for entry 2022

	Total
Places available	60
Applications received	91
Distance of last offer (m)	3415

Physical Accessibility Limited physical access

26

There is physical access available via ramps. There are handrails on the stairs and an accessible toilet with washing facilities.

Millennium School

John Harrison Way | SE10 0BG | 020 8858 0394

millenniumprimary.org.uk

Executive Headteacher: Debra Joyce

Age range: 3-11 Nursery provision Reception places: 60

This school has Designated Specialist Provision (DSP) for children with autistic spectrum disorder. For further details, please contact our SEND Assessment and Review Service at special-needs@royalgreenwich.gov.uk or on 020 8921 8029.

Applications to Millennium School for entry 2022

	Total
Places available	60
Applications received	190
Distance of last offer (m)	993

Physical Accessibility Full physical access

The school has ramps and a lift. There are accessible toilets on each floor with handrails and hygiene suites with hoists (there are also hoists in some classrooms). The school also has a sensory room.

Montbelle School

Milverton Way | SE9 3EY | 020 8857 3909 montbelle.org.uk

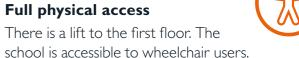
Headteacher: Elspeth Geden


Age range: 3-11 Nursery provision Reception places: 60

Applications to Montbelle School for entry 2022

	Total
Places available	60
Applications received	146
Distance of last offer (m)	15773

Physical Accessibility Full physical access





Morden Mount School

Lewisham Road | SE13 7QP | 020 8692 2920

mordenmount.greenwich.sch.uk Executive Headteacher: Steve Harris

Age range: 3-11 Nursery provision Reception places: 60

Quaggy Children's Centre is located adjacent to the school site. It provides integrated early education and childcare, information, health services and family support for local families with young children. For further information, please call **020** 8465 9785.

Applications to Morden Mount School for entry 2022

	Total
Places available	60
Applications received	77
Distance of last offer (m)	2511

Physical Accessibility Partial physical access

The school is single storey.

Mulgrave School

Rectory Place | SE18 5DL | 020 8317 9211

mulgraveprimary.org.uk

Headteacher: Martha Holder

Age range: 3-11 Nursery provision Reception places: 60

The school has a Children's Centre providing information, health services and support for local families with young children. Extended day provision is available from 8am to 6pm daily during term time. For further information, please call 020 8317 9211. The ICAN Speech and Language Service has 16 places. For further details, please contact our SEND Assessment and Review Service at special-needs@royalgreenwich.gov.uk or on 020 8921 8029.

Applications to Mulgrave School for entry 2022

	Total
Places available	60
Applications received	132
Distance of last offer (m)	2700

Physical Accessibility Full physical access

28

The school has lifts, wheelchair ramps and some handrails. There are doorway and corridor prompts for partially sighted children. There is also a hygiene suite.

Nightingale School

Bloomfield Road | SE18 7JJ | 020 8854 6838

nightingaleprimary.org.uk Headteacher: Omar Jennings

Age range: 4-11 Nursery provision Reception places: 30

Applications to Nightingale School for entry 2022

	Total
Places available	30
Applications received	103
Distance of last offer (m)	2827

Physical Accessibility Partial physical access

There are some wheelchair ramps, but the school lacks physical space for wheelchair access. There is a hygiene suite and a platform lift for access to the upper level.

Notre Dame RC School

Eglinton Road | SE18 3SJ | 020 8854 0585

notredame.greenwich.sch.uk Headteacher: Nicola McNelis

Age range: 4-11 No nursery provision Reception places: 30

Applications to Notre Dame RC School for entry 2022

	Total
Places available	30
Applications received	50

Physical Accessibility Limited physical access

There are stairs to the school entrance and the school is located over a number of floors. There is no access to any of the classrooms without the use of stairs or slopes.

Supplementary information forms

You need to complete a supplementary information form in addition to the common application form.





Our Lady of Grace RC School

Highcombe | SE7 7HR | 020 8858 2262

our lady of grace catholic primary school. co. uk

Headteacher: Sean Small

Age range: 4-11
No nursery provision
Reception places: 60

Applications to Our Lady of Grace RC School for entry 2022

	Total
Places available	60
Applications received	183

Physical Accessibility Partial physical access

There is lift access to all floors and level access to the ground floor. The school has accessible toilets.

Supplementary information forms

You need to complete a supplementary information form in addition to the common application form.

Plumcroft School

This school is split over two sites.

Plum Lane site

Plum Lane | SE18 3HW | 020 8854 1308

Vincent Road site

Vincent Road | SE18 6RG |

020 8317 2518

plumcroftprimary.co.uk Headteacher: Richard Slade

Age range: 3-11 Nursery provision Reception places: 150

Applications to Plumcroft School for entry 2022

Plum Lane site	Total
Places available	90
Applications received	185
Distance of last offer (m)	4207

Vincent Road site	Total
Places available	60
Applications received	157
Distance of last offer (m)	3602

Physical Accessibility

Plum Lane site

Limited physical access

The school is on a steep hill and has been built on three different levels with numerous steps. Vincent Road site

Full physical access

The school is fully accessible with level access to the front and rear of the building, lift access to all floors, an accessible Reception and accessible toilets on all floors.

Rockliffe Manor School

Bassant Road | SE18 2NP | 020 8854 4785

rockliffemanor.co.uk

Headteacher: Aimi Vdovin

Age range: 3-11
Nursery provision
Reception places: 30

Applications to Rockcliffe Manor School for entry 2022

	Total
Places available	30
Applications received	71
Distance of last offer (m)	1501

Physical Accessibility Partial physical access

ramps and one accessible toilet.







Sherington School

Wyndcliff Road | SE7 7JP | 020 8858 5497

sheringtonprimary.co.uk

Headteacher: Amanda Burnell

Age range: 3-11 Nursery provision Reception places: 60

There is a Children's Centre at this school which independently run but delivering integrated early education and childcare, information, health services and support for local families with young children. For further information, please call **020** 8465 9785.

Applications to Sherington School for entry 2022

	Total
Places available	60
Applications received	282
Distance of last offer (m)	611

Physical Accessibility Partial physical access

The school has a lift and some wheelchair ramps. There are also accessible toilets.

South Rise School

Brewery Road | SE18 7PX | 020 8855 1050

southrise.greenwich.sch.uk

Executive Headteacher: Sophie Powell

Age range: 3-11 Nursery provision Reception places: 90

Applications to South Rise School for entry 2022

	Total
Places available	90
Applications received	130
Distance of last offer (m)	6656

Physical Accessibility Limited physical access

32

The school has wheelchair ramps and handrails. There are coloured edges to most external steps, and an accessible toilet and shower room. There is limited access to the Victorian building which form part of the school site.

St Alfege with St Peter's CE School

Creek Road | SE10 9RB | 020 8858 3613

stalfegeschool.org.uk

Headteacher: Amanda Wilson

Age range: 3-11 Nursery provision Reception places: 30

Applications to St Alfege with St Peter's CE School for entry 2022

	Total
Places available	30
Applications received	94

Physical Accessibility Limited physical access

The school is in an old Victorian listed building with limited access.

Supplementary information form

You need to complete a supplementary information form in addition to the common application form.

St Joseph's RC School

Commerell Street | SE10 9AN | 020 8858 4182

stjosephs.green wich.sch.uk

Executive Headteacher: Lisa Lazell Headteacher: Suzanne Long

Age range: 4-11 No nursery provision Reception places: 30

Applications to St Joseph's RC School for entry 2022

	Total
Places available	30
Applications received	94

Physical Accessibility Limited physical access

The school has disabled access to the office and an accessible toilet on the ground floor.

Supplementary information form

You need to complete a supplementary information form in addition to the common application form.





St Margaret Clitherow RC School

Cole Close | SE28 8GB | 020 8310 1699

stmargaretclitherow.greenwich.sch.uk

Headteacher: Mary Rooney

Age range: 3-11 Nursery provision Reception places: 30

Applications to St Margaret Clitherow RC School for entry 2022

	Total
Places available	30
Applications received	62

Physical Accessibility Partial physical access

There are wheelchair ramps to the hall and some classes. There is one accessible toilet in the main building.

Supplementary information form

You need to complete a supplementary information form in addition to the common application form.

St Margaret's CE School

St. Margaret's Grove | SE18 7RL | 020 8854 3924

stmargaretce.greenwich.sch.uk

Headteacher: Jeremy Lunnon Age range: 3-11

Nursery provision Reception places: 60

Applications to Margaret's CE School for entry 2022

	Total
Places available	60
Applications received	94

Physical Accessibility Partial physical access

The school is a single storey building with wheelchair ramps.

Supplementary information form

34

You need to complete a supplementary information form in addition to the common application form.

St Mary Magdalene CE School

In federation with Christ Church CE School (SE10)

This school is split over two sites.

Peninsula campus

Millennium Way | SE10 0NF |

020 8858 1309

Woolwich campus

Kingsman Street | SE18 5PW |

020 8854 353 I

koinoniafederation.com

Federation Executive Co-Headteachers: Claire Harrison and Victoria Wainright

Age range: 3-11
Nursery provision
Reception places: 120

Applications to St Mary Magdalene CE School for entry 2022

Peninsula campus	Total
Places available	60
Applications received	110
Distance of last offer (m)	2191.26

Woolwich campus	Total
Places available	60
Applications received	92
Distance of last offer (m)	2942.63

Physical Accessibility

Peninsula campus

Full physical access

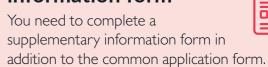
Full lift access to all floors. One hygiene suite. Accessible toilets. Two disabled parking bays.

Woolwich campus

Full physical access

The school is fully accessible and disabled parking.

Supplementary information form







St Mary's RC School

Glenure Road | SE9 TUF | 020 8850 7835 stmaryrc.org.uk

Co-Headteachers: Claire Phipps and

Jonathan Sims
Age range: 3-11
Nursery provision
Reception places: 60

Applications to St Mary's RC School for entry 2022

	Total
Places available	60
Applications received	200

Physical Accessibility Limited physical access

The school has limited access.



Supplementary information form

You need to complete a supplementary information form in addition to the common application form.

St Patrick's RC School

Griffin Road | SE18 7QG | 020 8854 3881 stpatricksprimary.org.uk Headteacher: Mary Murphy Age range: 3-11

Age range: 3-11 Nursery provision Reception places: 45

Applications to St Patrick's RC School for entry 2022

	Total
Places available	45
Applications received	82

Physical Accessibility Limited physical access

The school is not accessible to wheelchair users and has no specialist facilities.

Supplementary information form

You need to complete a supplementary information form in addition to the common application form.

St Peter's RC School

Crescent Road | SE18 7BN | 020 8265 0028

stpeters.greenwich.sch.uk Headteacher: Marna Du Bruyn

Age range: 4-11 No nursery provision Reception places: 30

Applications to St Peter's RC School for entry 2022

	Total
Places available	30
Applications received	130

Physical Accessibility Limited physical access

The school is built on different levels with a series of steps and slopes. There is also a separate annexe accessed via steps and a slope.

Supplementary information form

You need to complete a supplementary information form in addition to the common application form.

St Thomas a Becket RC School

This school is split over two sites.

Eynsham Drive site

Eynsham Drive | SE2 9AL |

Mottisfont Road site

Mottisfont Road | SE2 9LY |

020 83 10 5394

stthomasabecketsch.org.uk Headteacher: Bernie Greally

Age range: 3-11 Nursery provision Reception places: 60

Applications to St Thomas a Becket RC School for entry 2022

	Total
Places available	60
Applications received	89

Physical Accessibility

Eynsham Drive site

Full physical access

There is full physical access throughout the building. There is a lift to the first floor and accessible toilet facilities.

Mottisfont Road site

Limited physical access

The school has wheelchair ramps and accessible toilets.

Supplementary information form

You need to complete a supplementary information form in addition to the common application form.





St Thomas More RC School

Appleton Road | SE9 6NS | 020 8856 9153

stmprimary.org

Headteacher: Laura Collins

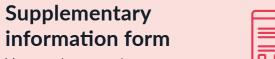
Age range: 4-11 No nursery provision Reception places: 30

Applications to St Thomas More RC School for entry 2022

	Total
Places available	30
Applications received	78

Physical Accessibility Limited physical access

The school is on two floors. There are accessible toilets on the ground floor.



You need to complete a supplementary information form in addition to the common application form.

Thorntree School

Thorntree Road | SE7 8AE | 020 8858 0268

thorntree.greenwich.sch.uk

Headteacher: Ann-Marie Walker

Age range: 3-11 Nursery provision Reception places: 30

Applications to Thorntree School for entry 2022

	Total
Places available	30
Applications received	103
Distance of last offer (m)	1014

Physical Accessibility Limited physical access

The school has new entrance doors for full access. There is a handrail down the staircase and three accessible toilets. All classroom doors can be opened by elbow.

Timbercroft School

Timbercroft Lane | SE18 2SG | 020 8854 6915

timbercroft.greenwich.sch.uk Executive Headteacher: Debra Joyce

Age range: 3-11 Nursery provision Reception places: 60

Applications to Timbercroft School for entry 2022

	Total
Places available	60
Applications received	114
Distance of last offer (m)	6460

Physical Accessibility Partial physical access

The school has handrails and wheelchair ramps. There are accessible toilets and washing facilities in all buildings. There is a hygiene room with a shower, plus a shower in the first aid room.

Windrush School

This school is split over two sites.

Charlton site

Woolwich Road | SE7 8FE | 020 8836 9710

Thamesmead site

Bentham Road | SE28 8AR |

020 83 10 0157

windrushprimary.org

Windrush Thamesmead Head of School:

Carrie Lee

Windrush Charlton Head of School:

Sally McAvoy

Age range: 4-11

Nursery provision: Thamesmead site

Reception places: 120

Applications to Windrush School for entry 2022

Charlton site	Total
Places available	90
Applications received	173
Distance of last offer (m)	5212

Thamesmead site	Total
Places available	30
Applications received	127
Distance of last offer (m)	475



Physical Accessibility

Charlton site

Partial physical access

Charlton is a 5 storey Victorian build with 18 flights of stairs. There is a lift for emergency use.

Thamesmead site

Partial physical access

There are accessible toilets in both the main school and nursery. There is a shower with accessible washing facilities in the nursery. Both buildings are accessible to wheelchair users attending meetings.

Wingfield School

Ensign Street | SE3 9GJ | 020 8856 | 167

wingfield.greenwich.sch.uk

Executive Headteacher: Ross Silcock

Age range: 3-11 Nursery provision Reception places: 90

Applications to Wingfield School for entry 2022

	Total
Places available	90
Applications received	162
Distance of last offer (m)	2904

Physical Accessibility Full physical access

There is lift access to all floors and level access to the ground floor. The school has accessible toilets.

Woodhill School

Woodhill | SE18 5JE | 020 8854 5055

woodhillschool.co.uk Headteacher: Aimi Vdovin

Age range: 3-11 Nursery provision Reception places: 90

Applications to Woodhill School for entry 2022

	Total
Places available	60
Applications received	109
Distance of last offer (m)	4178

Physical Accessibility Limited physical access

The school has accessible toilets on the ground floor and a hygiene room. The nursery has wheelchair ramps and there are handrails leading into the nursery.

Wyborne School

Footscray Road | SE9 2EH | 020 8850 4933

wyborne.greenwich.sch.uk Headteacher: James Searjeant

Age range: 3-11 Nursery provision Reception places: 60

Applications to Wyborne School for entry 2022

	Total
Places available	60
Applications received	156
Distance of last offer (m)	1349

Physical Accessibility Full physical access

There are wheelchair ramps to access the building and handrails. There are also accessible toilets and a shower facility.





How decisions are made







Admission terms

Please read the following section carefully as it contains important information.

School Name	Type of School	Admission authority
Alderwood School	Academy	Academy Trust
Alexander McLeod School	Community	Local Authority
Bannockburn School	Community	Local Authority
Bishop John Robinson CE School	Voluntary Aided	Governing Body
Boxgrove School	Community	Local Authority
Brooklands School	Academy	Academy Trust
Cardwell School	Community	Local Authority
Charlton Manor School	Community	Local Authority
Cherry Orchard School	Community	Local Authority
Christ Church CE School (SE10)	Voluntary Aided	Governing Body
Christ Church CE School (SE18)	Voluntary Aided	Governing Body
Conway School	Community	Local Authority
Deansfield School	Academy	Academy Trust
De Lucy School	Community	Local Authority
Discovery School	Community	Local Authority
Ealdham School	Community	Local Authority
Eglinton School	Community	Local Authority
Eltham CE School	Voluntary Aided	Governing Body
Fossdene School	Community	Local Authority
Foxfield School	Academy	Academy Trust
Gallions Mount School	Community	Local Authority
Gordon School	Community	Local Authority
Greenacres School	Academy	Academy Trust
Greenslade School	Community	Local Authority
Haimo School	Community	Local Authority
Halstow School	Academy	Academy Trust
Hawksmoor School	Academy	Academy Trust
Henwick School	Community	Local Authority
Heronsgate School	Community	Local Authority
Holy Family RC School	Voluntary Aided	Governing Body

Horn Park School School	Academy	Academy Trust
Invicta School	Community	Local Authority
James Wolfe School	Community	Local Authority
Kidbrooke Park School	Community	Local Authority
Linton Mead School	Community	Local Authority
Meridian School	Community	Local Authority
Middle Park School	Community	Local Authority
Millennium School	Academy	Academy Trust
Montbelle School	Community	Local Authority
Morden Mount School	Community	Local Authority
Mulgrave School	Community	Local Authority
Nightingale School	Academy	Academy Trust
Notre Dame RC School	Voluntary Aided	Governing Body
Our Lady of Grace RC	Voluntary Aided	Governing Body
Plumcroft School	Community	Local Authority
Rockliffe Manor School	Academy	Academy Trust
Sherington School	Community	Local Authority
South Rise School	Academy	Academy Trust
St Alfege with St Peter's CE School	Voluntary Aided	Governing Body
St Joseph's RC School	Voluntary Aided	Governing Body
St Margaret Clitherow RC School	Voluntary Aided	Governing Body
St Margaret's CE School	Voluntary Aided	Governing Body
St Mary Magdalene CE School	Voluntary Aided	Governing Body
St Mary's RC School	Academy	Academy Trust
St Patrick's RC School	Voluntary Aided	Governing Body
St Peter's RC School	Voluntary Aided	Governing Body
St Thomas a Becket RC School	Voluntary Aided	Governing Body
St Thomas More Primary RC School	Voluntary Aided	Governing Body
Thorntree School	Community	Local Authority
Timbercroft School	Academy	Academy Trust
Windrush School	Academy	Academy Trust
Wingfield School	Academy	Academy Trust
Woodhill School	Academy	Academy Trust
Wyborne School	Community	Local Authority



Admissions criteria

The admissions criteria provides the priority order against which applications are considered. If priority needs be decided between children under a single category, it will be given to those living closer to the school, unless otherwise stated.

We recommend that you obtain full details of own admission authority schools' arrangements from their individual websites.

Explanations for the most common admissions criteria used and other useful terminology are provided below.

Looked after children and previously looked after children

A 'looked after child' is a child who is in the care of an English local authority in accordance with section 22 (a) of the Children Act 1989. A looked after child is only considered as such if the local authority confirms he or she will be in public care when he or she is admitted to a school.

A 'previously looked after child' is a child who was looked after but ceased to be so because they were adopted or became subject to a child arrangements order or special guardianship order.

If you are applying on behalf of a looked after or previously looked after child, please state this on your application. You will need to provide a letter written by a social worker confirming the child's legal status or an adoption certificate.

Where a looked after or previously looked after child is an unaccompanied minor, a new arrivals age assessment will need to be provided when accepting the offer of a place.

Internationally adopted previously looked after children who have been in state care outside of England

A child is regarded as having been in state care in a place outside of England if they were accommodated by a public authority, a religious organisation or any other provider of care whose sole purpose is to benefit society.

If you are applying on behalf of an internationally adopted previously looked after child, please state this on your application. You will also need to provide formal written evidence which states that the child was in care or describes the child's preadoption circumstances and documentary evidence of adoption. Where applicable this evidence should be translated and certified.

Chronic or acute medical or social care need

Evidence of a chronic or acute medical condition or social care need must be submitted with the application.

In most cases, medical or social care needs can be met in any mainstream school. However, if you feel that there is a specific medical or social care reason need why your child should be offered a particular school, you need to state this in your application.

You will need to provide **all** of the following:

- Evidence of the medical condition or social care need e.g. professional medical diagnosis or a statement
- Reasons why your child should attend a particular school, stating the consequences for them or the family member if they have to attend an alternative school
- Documentation from the relevant professional, such as a health or social care professional, which supports your application for a named school on these grounds.

The Medical/Social Admissions Panel for community schools and academies consists of educational, medical and social care professionals, and officers from the local authority. The panel meets before offers are made to make decisions based on the individual merits of each case.

Similarly, a request for a place in a school's Designated Specialist Provision (DSP) will only be considered if it is supported by our SEND assessment and review service.

Voluntary aided schools will consider each request in line with their published arrangements. The Department for Education has produced statutory guidance called "Supporting pupils with medical conditions at school". A copy can be obtained at gov.uk/government/publications.

Sibling

Sibling means a full, half, step, adopted or foster brother or sister. This does not include siblings attending a school's nursery provision.

If you have an older child or children already attending the school, you need to make this clear on your application.

Children of staff

Eligibility under this criterion varies, but may include; employed on a permanent contract, and/ or employed at the school for at least two years at the time of application and/or been recruited to fill a vacant post for which there is a demonstrable skill shortage.

The school's governing body or board of trustees will approve any decision to prioritise places according to this criterion.

Distance

Distance from home to school is measured as a straight line from the centre of the home address to the centre of the school site.

In the event that two or more applicants have equal right to a place under any of the criteria, priority will be given to those who live nearest to the school, unless otherwise stated in an individual school's arrangements.

Tie breaker

Unless otherwise stated, where two or more applicants live an equal distance from the school, including instances where more than one applicant lives in a multi-occupancy building, the offer of a place will be decided by random allocation.

Supplementary information forms

If you are applying for a place as a faith entrant at a church school, you will need to complete a

supplementary information form that is verified and countersigned by your parish priest or faith leader in addition to the application form. This applies to:

- Bishop John Robinson CE School
- Christ Church CE School (SE10)
- Christ Church CE School (SE18)
- Eltham CE School
- Holy Family RC School
- Notre Dame RC School
- Our Lady of Grace RC School
- St Alfege with St Peter's CE School
- St Joseph's RC School
- St Margaret Clitherow RC School
- St Margaret's CE School
- St Mary's RC School
- St Patrick's RC School
- St Peter's RC School
- St Thomas a Becket RC School
- St Thomas More RC School

Each school that you apply to as a faith entrant will require a completed supplementary information form. This is in addition to the common application form that needs to be submitted to the local authority. Details of faith based criteria and each school's supplementary information form can be obtained directly from the school. Links to schools' websites are available at royalgreenwich.gov.uk/admissions.

The supplementary information form must be submitted to the school by 15 January 2023.

You should still complete a supplementary information form if, during the period specified for attendance at worship, the church has been closed for public worship and not provided alternative premises for that worship. Attendance will only apply to the period when the church or alternative premises have been available for public worship. Applicants prevented from attending church due to clinical vulnerability should also complete a supplementary information form as they may still qualify under faith-based criteria.



Admissions criteria

The admissions criteria set out below applies to the following community schools and academies.

- Alderwood School
- Alexander McLeod School
- Bannockburn School
- Boxgrove School
- Cardwell School
- Charlton Manor School
- Cherry Orchard School
- Conway School
- Deansfield School
- De Lucy School
- Discovery School
- Ealdham School
- Eglinton School
- Fossdene School
- Gallions Mount School
- Gordon School School
- Greenslade School
- Haimo School
- Halstow School
- Hawksmoor School

First priority will go to children with an Education, Health and Care Plan (EHCP) naming the school. Remaining places will be given in the following priority order:

- Looked after and all previously looked after children, including those children who appear to have been in state care outside of England and ceased to be in state care as a result of being adopted.
- 2. Children, or their immediate family member, with a chronic medical condition or social care need for a place at the school.

- Henwick School
- Heronsgate School
- Horn Park School
- Invicta School
- lames Wolfe School
- Kidbrooke Park School
- Linton Mead School
- Meridian School
- Middle Park School
- Montbelle School
- 1 Iontbelle School
- Morden Mount School
- Mulgrave School
- Plumcroft Plum School
- Sherington School
- South Rise School
- Thorntree School
- Windrush School
- Wingfield School
- Wyborne School
- 3. Children with a sibling, living at the same address, attending the school at the time of the child's admission.
- 4. Other children based on home to school distance.

If a situation arises where the last child to be offered a place is one of twins or multiple birth, the second twin or all multiple birth siblings will be admitted as a permitted exception to the Infant Class Size legislation which normally limits classes to no more than 30 children.

Attendance at a school's nursery, children of staff, work commitments and childcare arrangements are not part of the admissions criteria.

Additional arrangements for schools on split sites

The following schools are split over two sites:

- Bannockburn School
- Heronsgate School
- Invicta School
- James Wolfe School
- Plumcroft School
- St Mary Magdalene CE School
- St Thomas a Becket RC School
- Windrush School

To find out where each school's sites are situated, please refer to the map on pages 4-5.

Bannockburn School

Children in Reception, Years I and 2 attend the High Street site. Children in Years 3, 4, 5 and 6 attend the Manorway site. Admission decisions based on home to school distance are made using the High Street site.

Heronsgate School

The school admits 30 children to the Royal Arsenal site and 90 children to the Thamesmead site.

Admission decisions based on home to school distance are made using the Thamesmead site. If it is possible to offer your child a place at Heronsgate, the school will decide which site your child will attend.

Invicta School

The school admits 60 children to the Blackheath site and 60 children to the Deptford site. Admission decisions based on home to school distance are made using the school site nearest to the applicant's home address. If an applicant lives an equal distance from both sites, the site from which distance is measured will be decided by random allocation. Applicants applying under the distance criterion will not be considered for places at the site furthest from their home address.

lames Wolfe School

Children in Reception, Years 1, 2 and 3 attend the Randall Place site. Children in Years 4, 5 and 6 attend the Royal Hill site. Admission decisions based on home to school distance are made using the main

entrance of the former Greenwich Town Hall, Meridian House, Royal Hill (SE10).

Plumcroft School

The school admits 90 children to the Plum Lane site and 60 children to the Vincent Road site. Admission decisions based on home to school distance are made using the school site nearest to the applicant's home address. If an applicant lives an equal distance from both sites, the site from which distance is measured will be decided by random allocation. Applicants applying under the distance criterion will not be considered for places at the site furthest from their home address. As the Vincent Road site is being opened on a phased basis i.e. the site will only have reception and Years 1 to 5 in September 2023, these arrangements do not apply to children in Year 6.

St Mary Magdalene CE School

The school admits 60 children to the Peninsula site and 60 children to the Woolwich site. All applicants must complete the school's supplementary information form specifying which site they would like their child to attend. A printable copy of the supplementary information form can be downloaded via our website at royalgreenwich.gov.uk/admissions or obtained directly from the school. If a single site is not specified, the application will be considered for the site nearest to the child's home address.

St Thomas a Becket RC School

Children in Reception, and Years I and 2 attend the Eynsham Drive site. Children in Years 3, 4, 5 and 6 attend the Mottisfont Road site. Admission decisions based on home to school distance are made using the Mottisfont Road site.

Windrush School

The school admits 90 children to the Charlton site and 30 children to the Thamesmead site. Admission decisions based on home to school distance are made using the school site nearest to the applicant's home address. If an applicant lives an equal distance from both sites, the site from which distance is measured will be decided by random allocation. Applicants applying under the distance criterion will not be considered for places at the site furthest from their home address.



Schools with other arrangements

A summary of each school's arrangements is given below. The following schools use the arrangements set out below:

- Foxfield School
- Rockliffe Manor School
- Woodhill School

First priority will go to children with and Education, Health and Care Plan (EHCP) naming the school. Remaining places will be given to the following priority order.

- Looked after and all previously looked after children, including those children who appear to have been in state care outside of England and ceased to be in state care as a result of being adopted.
- 2. Children with a sibling, living at the same address, attending the school at the time of the child's admission.
- 3. Children, or an immediate family member, with an acute medical or social need for a place at the school.
- 4. Other children based on home to school distance.

The following schools use the arrangements set out below:

- Brooklands School
- Greenacres School
- Millennium School
- Nightingale School
- Timbercroft School

First priority will go to children with and Education, Health and Care Plan (EHCP) naming the school. Remaining places will be given to the following priority order.

- Looked after and all previously looked after children, including those children who appear to have been in state care outside of England and ceased to be in state care as a result of being adopted.
- 2. Children with a sibling, living at the same address,

- attending the school at the time of the child's admission.
- 3. Children, or an immediate family member, with an acute medical or social need for a place at the school.
- 4. Children of staff members who have been employed at the school for two or more years at the time at which the application for admission to the school is made, or, the member of staff is recruited to fill a vacant post for which there is a demonstrable skill shortage.
- 5. Other children based on home to school distance.

Bishop John Robinson CE School

First priority will go to children with an Education, Health and Care Plan (EHCP) naming the school.

There are two categories of entrant to the school.

Foundation places

There are 15 foundation places. These will be offered to children whose parents are faithful and regular worshippers in a Christian church which is a full member of Churches Together in Britain and Ireland or the Evangelical Alliance. Places will be given in the following priority order:

- Looked after and all previously looked after children, including those children who appear to have been in state care outside of England and ceased to be in state care as a result of being adopted, who meet the faith commitment criteria.
- 2. Children of faithful and regular worshippers at St Paul's Congregation, the Congregations of William Temple Church, the Church of the Cross or the Church Plant in West Thamesmead.
- 3. Children of faithful and regular worshippers at St Paul's Roman Catholic congregation in Thamesmead or another Christian church (as defined above) which is within the Thamesmead and Abbey Wood estate i.e. North of the railway line.
- 4. Children with a sibling, living at the same address, attending the school at the time of admission.
- 5. Distance from home to school.

Any unfilled places will become additional open places.

Open places

There are 15 open places. These will be offered to children who do not qualify for a foundation place in the knowledge that the education provided is based on Christian principles. Places will be given in the following priority order:

- Looked after and all previously looked after children, including those children who appear to have been in state care outside of England and ceased to be in state care as a result of being adopted.
- 2. Children with a sibling, living at the same address, attending the school at the time of admission.
- 3. Distance from home to school.

Christ Church CE School (SE18)

First priority will go to children with an Education, Health and Care Plan (EHCP) naming the school. Remaining places wil be given in the following priority order:

Foundation places

There are 15 foundation places. These will be offered to children on the basis of faith commitment. Places will be given in the following priority order:

- Looked after and all previously looked after children, including those children who appear to have been in state care outside of England and ceased to be in state care as a result of being adopted, who meet the faith commitment criteria.
- 2. Children with a sibling, living at the same address, attending the school at the time of admission and who meet the faith commitment criteria.
- 3. Children who, with a parent or carer, worship at Christ Church, Shooters Hill.
- 4. Children who, with a parent or carer, worship at one of the following churches in Plumstead Deanery: St Mary's, Welling; St John's, Plumstead or All Saints, Shooters Hill. and who meet the faith commitment criteria.

Any unfilled places will become additional open places.

Open places

There are 15 open places. These will be offered to children who do not qualify for a foundation place in the knowledge that the education provided is based on Christian values. Places will be given in the following priority order:

- Looked after and all previously looked after children, including those children who appear to have been in state care outside of England and ceased to be in state care as a result of being adopted.
- 2. Children with a sibling, living at the same address, attending the school at the time of admission.
- 3. Distance from home to school.

Christ Church CE School (SE10)

First priority will go to children with an Education, Health and Care Plan (EHCP) naming the school. There are two categories of entrant to this school.

Foundation places

There are 15 foundation places. These will be offered to children whose families are faithful and regular worshippers in an Anglican or Christian church.

Places will be given in the following priority order:

- Looked after and all previously looked after children, including those children who appear to have been in state care outside of England and ceased to be in state care as a result of being adopted, who meet the faith commitment criteria.
- 2. Children who have been in state care outside of England and ceased to be in state care as a result of being adopted.
- 3. Children with a chronic and professionally supported medical or social need for a place at the school.
- 4. Children, of a regular and faithful worshipper at the Anglican Church in the Parish of East Greenwich (Christ Church, St. George's and Holy Trinity. Any unfilled places will become additional open places.
- 5. Children with a sibling, living at the same address, attending the school at the time of admission.
- 6. Children, of a regular and faithful worshipper at the Anglican Church who resides in the Deaneries of Charlton, Plumstead or Eltham & Mottingham



- 7. Children, of a regular and faithful worshipper at a Christian church that is a full member of Churches Together in England (CTE) or the Evangelical Alliance (EA) who resides in the Deaneries of Charlton, Plumstead or Eltham & Mottingham
- 8. Children, of a regular and faithful worshipper at an Anglican Church or a Christian church that is a full member of Churches Together in England (CTE) or the Evangelical Alliance (EA)

Open places

There are 15 open places. These will be offered to children who do not qualify for a faith place in the knowledge that the education provided is based on Christian values. Places will be given in the following priority order:

- I. Looked after and all previously looked after children, including those children who appear to have been in state care outside of England and ceased to be in state care as a result of being adopted.
- 2. Children with a chronic and professionally supported medical or social need for a place at a school.
- 3. Children with a sibling, living at the same address, attending the school at the time of admission.
- 4. Children living nearest to the school

Eltham CE School

First priority will go to children with an Education, Health and Care Plan (EHCP) naming the school. Remaining places will be given in the following priority order:

- I. Looked after children and all previously looked after children who have been adopted or become subject to a child arrangements or special guardianship order, immediately following having been looked after.
- 2. Children with an exceptional and professionally supported medical or social need for a place at the school.
- 3. Children who, with a parent or carer, are faithful and regular worshippers at St John the Baptist Church, Eltham.
- 4. Children with a sibling, living at the same address, attending the school at the time of admission.
- 5. Children who, with a parent or carer, are faithful and regular worshippers at another Anglican church, and reside within the Deanery of Eltham and Mottingham.
- 6. Children who, with a parent or carer, are faithful and regular worshippers of another Christian denomination as recognised by the Churches Together in England or Evangelical Alliance and reside within the Deanery of Eltham and Mottingham.
- 7. Distance from home to school.

Holy Family RC School

First priority will go to children with an Education, Health and Care Plan (EHCP) naming the school. Remaining places will be given in the following priority order:

- I. Baptised Catholic looked after and previously looked after children in the care of catholic families, including those children who appear to have been in state care outside of England and ceased to be in state care as a result of being adopted.
- 2. Baptised children of a committed Catholic parent or carer, as verified by reference from the parish priest of the parish where the family regularly

- particularly suitable for the child in question. worship. Priority will be given to those residing in the Parish of St John Fisher.
- 3. Children baptised in the Catholic faith whose parent(s) or carer(s) may not be practising at the time of admission.
- 4. Other looked after and all previously looked after 5. Baptised Catholic children of practising members children, including those children who appear to have been in state care outside of England and ceased to be in state care as a result of being adopted.
- 5. Children who are members of Eastern Christian churches, including Orthodox churches.
- 6. Children whose parent(s) or carer(s) are members of Christian denominations that are part of Churches Together in England who reside within the territorial boundaries of the Parish of St John Fisher.
- 7. Children of other faiths whose parent(s) or carer(s) are in sympathy with the aims and ethos of the school and whose application is supported by a religious leader within the territorial boundaries of the Parish of St John Fisher.
- 8. Any other applicant.

The following order of priorities will be applied when it is necessary to decide between applications within any of the above categories:

- i. With a sibling, living at the same address, attending the school at the time of admission.
- ii. Medical or social grounds which make the school

Notre Dame RC School

First priority will go to children with an Education, Health and Care Plan (EHCP) naming the school. Remaining places will be given in the following priority order:

- I. Baptised Catholic looked after and previously looked after children in the care of catholic families, including those children who appear to have been in state care outside of England and ceased to be in state care as a result of being adopted.
- 2. Baptised Catholic children of practising members of the Catholic church with siblings, living at the same address, attending the school at the time of admission.

- 3. Baptised Catholic children of practising members of the Catholic church who reside within the Parish of St Joseph's, Shooters Hill.
- 4. Baptised Catholic children of practising members of the Catholic church who reside within the Parish of The Holy Cross, Plumstead Common.
- of the Catholic church who reside within parishes other than St Joseph's and The Holy Cross.
- 6. Other children baptised in the Catholic faith.
- 7. Children enrolled in the catechumenate.
- 8. Other looked after and all previously looked after children, including those children who appear to have been in state care outside of England and ceased to be in state care as a result of being adopted.
- 9. Children who are members of Eastern Orthodox churches.
- 10. Children of other Christian denominations that are part of Churches Together in England.
- II. Any other child whose parent or carer is in sympathy with the aims of the school.
- 12. All other applicants.

The following order of priorities will be applied when it is necessary to decide between applications within any of the above categories:

- i. Children with a sibling, living at the same address, attending the school at the time of admission.
- ii. For categories 2, 3, 4 and 5, the frequency of church Mass attendance, with weekly attendance being given the highest priority.
- iii. For categories 9, 10 and 11, the frequency of church attendance, with weekly attendance being given the highest priority.
- iv. Children who have a parent or parents who are members of the armed forces.
- v. Distance from home to school.



Our Lady of Grace RC School

First priority will go to children with an Education, Health and Care Plan (EHCP) naming the school. Remaining places will be given in the following priority order:

- Baptised Catholic looked after and previously looked after children in the care of catholic families, including those children who appear to have been in state care outside of England and ceased to be in state care as a result of being adopted.
- 2. Baptised Catholic children from practising Catholic families (where at least one parent or carer is practising) who are resident in the Parish of Our Lady of Grace.
- 3. Other baptised Catholic children from practising Catholic families (where at least one parent or carer is practising) who are not resident in the Parish of Our Lady of Grace.
- 4. Baptised Catholic children whose parent or carer is a non-practising member of the Catholic church.
- 5. Other looked after and all previously looked after children, including those children who appear to have been in state care outside of England and ceased to be in state care as a result of being adopted.
- 6. Baptised children of other Christian denominations from Christian families whose parent or carer desires a Christian education for them.
- 7. Non-Christian children whose parent or carer desires a place for their children in a Catholic school promoting Christian values and beliefs.
- 8. Any other children.

The following order of priorities will be applied when it is necessary to decide between applications within any of the above categories:

- i. Children with a sibling, living at the same address, attending the school at the time of admission.
- ii. For categories 2 and 3, the frequency of Mass attendance, with weekly attendance being given the highest priority.

- iii. Evidence of an exceptional social, medical, pastoral or other need of the child, which can be most appropriately met at the school.
- iv. Distance from home to school.

St Alfege with St Peter's CE School

First priority will go to children with an Education, Health and Care Plan (EHCP) naming the school. Remaining places will be given in the following priority order:

- Looked after and all previously looked after children, including those children who appear to have been in state care outside of England and ceased to be in state care as a result of being adopted.
- 2. Children with an exceptional and professionally supported medical or social need for a place at the school.
- 3. Children of regular and faithful worshippers at St Alfege's Church.
- 4. Children with a sibling, living at the same address, attending the school at the time of the admission.
- 5. Children who, with a parent/carer, are faithful and regular worshippers at an Anglican church.
- Children who, with a parent/carer, are faithful and regular worshippers at a Christian church which is a full member of Churches Together in Britain and Ireland (CBTI) and/or the Evangelical Alliance and reside within the Deaneries of Charlton and Deptford.
- 7. Children living nearest to the school.

St Joseph's RC School

First priority will go to children with an Education, Health and Care Plan (EHCP) naming the school. Remaining places will be given in the following priority order:

- 1. Baptised Catholic looked after and previously looked after children in the care of catholic families, including those children who appear to have been in state care outside of England and ceased to be in state care as a result of being adopted.
- 2. Baptised Catholic children.

- 3. Children enrolled in the catechumenate.
- 4. Other looked after and all previously looked after children, including those children who appear to have been in state care outside of England and ceased to be in state care as a result of being adopted.
- 5. Children who are members of Eastern Orthodox churches.
- Children of committed members of other Christian denominations.
- 7. Children of other faiths.
- 8. Any other children.

The following order of priorities will be applied when it is necessary to decide between applications within any of the above categories:

- For category 2, the frequency of Mass attendance, with weekly attendance being given the highest priority.
- ii. Children with a sibling, living at the same address, attending the school at the time of admission.
- iii. Those with social or medical needs which make the school particularly suitable for the child in question.
- iv. Distance from home to school.

St Margaret Clitherow RC School

First priority will go to children with an Education, Health and Care Plan (EHCP) naming the school. Remaining places will be given in the following priority order:

- Baptised Catholic looked after and previously looked after children in the care of catholic families, including those children who appear to have been in state care outside of England and ceased to be in state care as a result of being adopted.
- Baptised Catholic children from practising Catholic families including children of parents who are adherents to any of the Oriental Rite Churches in union with Rome who are baptised and practising.
- 3. Children enrolled in the catechumenate.

- 4. Other looked after and all previously looked after children, including those children who appear to have been in state care outside of England and ceased to be in state care as a result of being adopted.
- 5. Children who are members of Eastern Orthodox churches.
- 6. Children of members of other Christian denominations that are part of Churches Together in England.
- 7. Children of other faiths.
- 8. Any other children.

The following order of priorities will be applied when it is necessary to decide between applications within any of the above categories:

- i. For category 2, the frequency of Mass attendance, with weekly attendance being given the highest priority.
- ii. Children with a sibling, living at the same address, attending the school at the time of admission.
- iii. Those with social or medical needs which make the school particularly suitable for the child in question.
- iv. Distance from home to school.

St Margaret's CE School

First priority will go to children with an Education, Health and Care Plan (EHCP) naming the school. Remaining places will be given in the following priority order:

- Looked after and all previously looked after children, including those children who appear to have been in state care outside of England and ceased to be in state care as a result of being adopted.
- 2. Children of regular and faithful worshippers at the Plumstead Common United Benefice (St Mark with St Margaret's Church and the Ascension Church, Plumstead).
- 3. Children with a sibling, living at the same address, attending the school at the time of admission.



- 4. Children of regular and faithful worshippers at other local Anglican churches.
- 5. Children of regular and faithful worshipper at other local Christian churches.
- 6. Any other children.

St Mary Magdalene CE School

All applicants must complete the school's supplementary information form specifying which campus they would like their child to attend.

First priority will go to children with an Education, Health and Care Plan (EHCP) naming the school. There are two categories of entrant to this school.

Peninsula campus

Foundation places

There are 15 foundation places. These will be offered to children whose families are faithful and regular worshippers in an Anglican or Christian church. Places will be given in the following priority order:

- Looked after and all previously looked after children, including those children who appear to have been in state care outside of England and ceased to be in state care as a result of being adopted, who meet the faith commitment criteria.
- 2. Children with a chronic and professionally supported medical or social need for a place at the school.
- 3. Children of a regular and faithful worshipper at an Anglican church in the Deanery of Charlton.
- 4. Children with a sibling, living at the same address, attending the school at the time of admission.
- 5. Children of a regular and faithful worshipper at an Anglican church and who resides in the Deaneries of Charlton, Plumstead or Eltham and Mottingham.
- 6. Children of a regular and faithful worshipper at a Christian church that is a full member of Churches Together in Britain and Ireland or the Evangelical Alliance, who resides in the Deaneries of Charlton, Plumstead or Eltham and Mottingham.

7. Children of a regular and faithful worshipper at an Anglican or Christian church that is a full member of Churches Together in Britain and Ireland or the Evangelical Alliance.

Woolwich campus

Foundation places

There are 45 foundation places. These will be offered to children whose families are faithful and regular worshippers in an Anglican or Christian church. Places will be given in the following priority order:

- Looked after and all previously looked after children, including those children who appear to have been in state care outside of England and ceased to be in state care as a result of being adopted, who meet the faith commitment criteria.
- 2. Children with a chronic and professionally supported medical or social need for a place at the school.
- 3. Children of a regular and faithful worshipper at St Mary Magdalene CE Parish Church, Woolwich.
- 4. Children with a sibling, living at the same address, attending the school at the time of admission.
- 5. Children of a regular and faithful worshipper at an Anglican church and who resides in the Deaneries of Charlton, Plumstead or Eltham and Mottingham.
- 6. Children of a regular and faithful worshipper at a Christian churchthat is a full member of Churches Together in Britain and Ireland or the Evangelical Alliance, who resides in the Deaneries of Charlton, Plumstead or Eltham and Mottingham.
- 7. Children of a regular and faithful worshipper at an Anglican or Christian church that is a full member of Churches Together in Britain and Ireland or the Evangelical Alliance.

Any unfilled places will become additional open places at that same site.

Peninsula and Woolwich campuses

Open places

There are 45 open places at the Peninsula campus and 15 at the Woolwich site. These will be offered to children who do not qualify for a faith place in the knowledge that the education provided is based on Christian values. Places will be given in the following priority order:

- Looked after and all previously looked after children, including those children who appear to have been in state care outside of England and ceased to be in state care as a result of being adopted.
- 2. Children who have been in state care outside of England and ceased to be in state care as a result of being adopted.
- 3. Children with a chronic and professionally supported medical or social need for a place at a school.
- 4. Children with a sibling, living at the same address, attending the school at the time of admission.
- 5. Children living nearest to the school.

St Mary's RC School

First priority will go to children with an Education, Health and Care Plan (EHCP) naming the school. Remaining places will be given in the following priority order:

- Baptised Catholic looked after and previously looked after children in the care of catholic families, including those children who appear to have been in state care outside of England and ceased to be in state care as a result of being adopted.
- 2. Baptised Catholic children of practising members of the Catholic church.
- 3. Baptised Catholic children of non-practising members of the Catholic church.
- 4. Other looked after and all previously looked after children, including those children who appear to have been in state care outside of England and ceased to be in state care as a result

- of being adopted.
- 5. Children of members of the Eastern Orthodox churches.
- 6. Children who are members of other Christian denominations which are members of Churches Together in England.
- 7. Children of other faiths.
- 8. Any other children.

The following order of priorities will be applied when it is necessary to decide between applications within any of the above categories:

- i. For categories 2 and 3, the evidence of strength of commitment to the faith as demonstrated by the frequency of Mass attendance, with weekly attendance being given the highest priority.
- ii. Children with a sibling, living at the same address, attending the school at the time of admission.
- iii. Social or medical needs which make the school particularly suitable for the child in question.
- iv. Distance from home to school.

St Patrick's RC School

First priority will go to children with an Education, Health and Care Plan (EHCP) naming the school. Remaining places will be given in the following priority order:

- 1. Baptised Catholic looked after and previously looked after children in the care of catholic families, including those children who appear to have been in state care outside of England and ceased to be in state care as a result of being adopted.
- Baptised Catholic children of regular worshippers residing within the Parishes of St Patrick's, Plumstead or Holy Cross, Plumstead Common including children of parents who are members of the Ordinariate or any of the Oriental Rite Churches in union with Rome who are baptisedand practising.
- 3. Baptised Catholic children of regular worshippers residing outside of the Parishes of St Patrick's, Plumstead or Holy Cross, Plumstead Common.



- 4. Children enrolled in the catechumenate.
- 5. Other looked after and all previously looked after children, including those children who appear to have been in state care outside of England and ceased to be in state care as a result of being adopted.
- 6. Children who are members of Eastern Orthodox churches.
- 7. Children of members of other Christian denominations that are part of Churches Together in England.
- 8. Children of other faiths.
- 9. All other children.

The following order of priorities will be applied when it is necessary todecide between applications within any of the above categories:

- i. For categories 2 and 3, the evidence of strength of commitment to the faith as demonstrated by the frequency of Mass attendance, with weekly attendance being given the highest priority.
- ii. Children with a sibling, living at the same address, attending the school at the time of admission.
- iii. Social or medical needs which make the school particularly suitable for the child in question.
- iv. Distance from home to school.

St Peter's RC School

First priority will go to children with an Education, Health and Care Plan (EHCP) naming the school. Remaining places will be given in the following priority order:

- Baptised Catholic looked after and previously looked after children in the care of catholic families, including those children who appear to have been in state care outside of England and ceased to be in state care as a result of being adopted.
- 2. Baptised Catholic children including members of the Latin and Oriental Rite Churches that are in union with the Bishop of Rome.
- Other looked after and all previously looked after children, including those children who appear to have been in state care outside of England and ceased to be in state care as a result

- of being adopted.
- 4. Children who are members of Eastern Orthodox churches.
- 5. Children of committed members of other Christian denominations that are part of Churches Together in England.
- 6. Children of other faiths.
- 7. Any other children.

The following order of priorities will be applied when it is necessary to decide between applications within any of the above categories:

- i Children with a sibling, living at the same address, attending the school at the time of admission.
- ii Social or medical needs which make the school particularly suitable for the child in question.
- iii Distance from home to school.

St Thomas a Becket RC School

First priority will go to children with an Education, Health and Care Plan (EHCP) naming the school. Remaining places will be given in the following priority order:

- I. Baptised Catholic looked after and previously looked after children in the care of catholic families, including those children who appear to have been in state care outside of England and ceased to be in state care as a result of being adopted.
- 2. Baptised Catholic children.
- 3. Other looked after and all previously looked after children, including those children who appear to have been in state care outside of England and ceased to be in state care as a result of being adopted.
- 4. Children of members of the Eastern Orthodox churches.
- 5. Children of members of other Christian denominations that are part of Churches Together in England.
- 6. Children of other faiths.
- 7. Any other children.

The following order of priorities will be applied when it is necessary to decide between applications within any of the above categories:

- Children with a sibling living at the same address attending the school at the time of the child's admission.
- ii. Social and medical needs which make the school particularly suitable for the child in question.
- iii. Distance from the child's home to the school.

St Thomas More RC School

First priority will go to children with an Education, Health and Care Plan (EHCP) naming the school. Remaining places will be given in the following priority order:

- Baptised Catholic looked after and previously looked after children in the care of catholic families, including those children who appear to have been in state care outside of England and ceased to be in state care as a result of being adopted.
- 2. Baptised Catholic children of a practising Catholic parent or carer, as verified by reference from the priest of the parish where the family regularly worships. Priority will be given to those who reside in the Parish of St John Fisher and St Thomas More, Eltham Well Hall.
- 3. Children enrolled in the catechumenate.
- 4. Other looked after and all previously looked after children, including those children who appear to have been in state care outside of England and ceased to be in state care as a result of being adopted.
- 5. Children who are members of Eastern Orthodox churches in union with Rome.
- 6. Children of committed members ofother Christian denominations.
- 7. Children of other faiths whose parent or carer is in sympathy with the aims and ethos of the school and whose application is supported by a religious leader.
- 8. Any other children.


The following order of priorities will be applied when it is necessary to decide between applications within any of the above categories:

i. For category 2, the evidence of strength of commitment to the faith, as demonstrated by the

level of the family's Mass attendance on Sundays

- ii. For categories 4, 5 and 6, the evidence of strength of commitment to the faith, as demonstrated by the level of the family's attendance at services.
- iii. Children with a sibling, living at the same address, attending the school at the time of admission.
- iv. Children with an exceptional and professionally supported medical, social or pastoral need for a place at the school.
- v. Distance from home to school.

The admissions process





Apply online at eadmissions.org.uk
Closing date for applications: 15 January 2023

How to apply

Making your application

Children born between 11 September 2018 and 31 August 2019 will start school in September 2023. This is not an automatic process and so you will need to apply for a Reception place for your child.

You can apply for schools in any area, but if you live in Royal Greenwich you need to make your application through us. If you live in another borough, you need to make your application through your home authority even if you wish to apply for a place in a Royal Greenwich school.

If your child attends the nursery provision in a primary school and you would like them to be considered for a place in the school's Reception class, you must make an application. However, please bear in mind that, as attendance at a school's nursery is not part of the decision making process, there is no guarantee that your child will be offered a Reception place at that school.

Some boroughs have infant and junior schools. If you live in Royal Greenwich and your child attends Year 2 in an infant school in another area, you will need to apply through us for a Year 3 place in a junior school. To be eligible to apply for entry in September 2023, your child needs to have been born between I September 2015 and 31 August 2016.

Special educational needs

If you live in Royal Greenwich and your child has an Education, Health and Care Plan (EHCP), you need to apply through a separate process.

Further information about special needs provision in the borough and how to apply is available on page 68. Our SEND Information, Advice and Support Service supports families of children with special needs. The service offers information, advice and guidance so that you can make an informed decision regarding your child's education.

The SEND Information, Advice and Support Service can be contacted at sendiass@royalgreenwich.gov.uk or on 020 8921 6921

Applying online

Some of the advantages of applying online are:

- it is quick and easy to use
- the online system is open from I September and is available 24 hours a day, seven days a week
- there is no risk that your application will get lost or delayed in the post
- you will receive confirmation that your application has been submitted successfully
- you will get the result earlier no waiting for your letter to arrive

If you would rather complete a paper form, these are available on request by emailing school-admissions@royalgreenwich.gov.uk. A PDF document will then be emailed to you to print off and complete. If you are sending your form back to us, please check that you have used the correct postage so that it does not get delayed in the post and be aware that we cannot acknowledge receipt of your application. If your application arrives after the closing date, it will be treated as a late application.

To apply online go to eadmissions.org.uk
The closing date for applications is
15 January 2023

Application guidance notes

Please read the following carefully as it contains important information.

We hope you find the application guidance notes useful when completing your application. However, if you need additional support, our Families Information Service can help. This service is available to everyone and provides:

- a wide range of information on local primary schools
- support in making informed and realistic preferences
- help in completing the relevant forms
- information about the appeals process

For advice and support, contact the Families Information Service at fis@royalgreenwich.gov.uk or on 020 8921 6921

Parent or carer's details

To make an application, you must have parental responsibility for the child. For address verification purposes, it would be helpful if you are also a named person registered to pay Council Tax at your address.

If you are not the child's parent, you will need to provide proof of guardianship such as a child arrangements or a court order. If you are applying online, you can submit this electronically. If you are sending a hard copy, please do not include original documents.

Home address

This must be a Royal Borough of Greenwich address and is where your child resides as their only or principal residence. If your child resides equally between both parents, we consider the principal home address as being the address at which your child is registered whilst attending early years provision, with a GP and, if applicable, the address of the parent who is in receipt of state benefits for your child.

Proof of address

You do not need to provide proof of address if you registered to pay Council Tax or receive Council Tax benefit for the property if it is in Royal Greenwich

We will check our Council Tax records to confirm that the address you have given on your application form is your principal home address.

If you are not registered to pay Council Tax, either because you are not liable or have recently moved, you will need to provide **one** of the following as proof of your address:

- opening accounts for public utilities such as electricity, gas or water
- a tenancy agreement via a commercial letting agency (the tenancy period must extend beyond the start of the academic year in which your child starts primary school)
- proof of payment of rent to a landlord on a regular basis
- evidence of completion of the purchase of a new property on or after the date of completion.

If you are unable to provide any of the above documentation, it is important that you seek advice from us. If you are not listed on our Council Tax records and do not provide the relevant proof, your application will not be processed.

Overseas applicants

If you live overseas, we will process your application using your future Royal Greenwich address, pending



satisfactory evidence of your relocation date and address. Evidence of your future Royal Greenwich address could include:

- a mortgage or commercial rental agreement for a property in the borough
- deeds for a property in the borough
- a letter from an employer on headed paper showing a transfer date to the area

If you are unable to provide evidence of a future Royal Greenwich address, we will process the application from your current overseas address. However, we will require evidence before the school year or term begins to confirm that your child now lives in the borough. This could be in the form of:

- boarding pass or flight details for your child's journey to the UK
- written confirmation of registration with a local GP

You will need to provide this by 15 January 2023.

If this cannot be provided and/or your child does not start on the date agreed with the school, we may withdraw the offer and allocate the place to another child.

Military families and Crown servants

Members of the UK armed forces and Crown servants should provide details of a 'posting' or 'quartering' address in the borough, in the absence of an actual home address.

False or misleading information

School places are offered on the basis of the principal home address. Unfortunately, some parents and carers supply false or misleading information on the application form, hoping that it will increase their chances of being offered a place at a particular school. For example, they claim to live at the address of a relative rather than at their principal home or give the address of a property rented for a period of time before returning to their principal home. This could result in a child who should have been offered a place at that school being deprived of it.

Our application forms contain a statement that the information supplied is true and that providing false

or misleading information may render the application invalid. By submitting an application, you are agreeing to this.

In establishing your principal home address, we will check records held within the Council and with external agencies. Where there is suspected fraud, we will require applicants to provide additional evidence and the case will be referred to our Internal Audit and Anti-Fraud Team for investigation.

If we find that an application was made on the basis of false or misleading information, it will be withdrawn from the primary admission process. It will be treated as a late application using the principle home address.

If an offer of a school place is made on the basis of false or misleading information, we will withdraw the offer. This may be after the child has started at the school.

Change of address

If you move address within Royal Greenwich after submitting your application, you must let us know in writing no later than four weeks from the date of your move and by 10 February 2023. We will require proof of your new address. You can do this by emailing us at school-admissions@royalgreenwich.gov.uk.

If you move to a new address without telling us, and secure an offer of a school place based on your old address, we shall consider this as being misleading information and the offer will be withdrawn. Your application will be reconsidered on the basis of your new home address.

School preferences

You can apply for up to six primary schools, listing them in preference order. If your child currently attends an infant school and needs to transfer to a junior school, you can name three preferences. You can also state the reason for each preference should you wish to do so.

Before deciding on your preferences, you should consider each school's admission criteria and the previous year's application rates to see whether your child is likely to be offered a place.

Although it is for you to decide on your preference schools, your preferences do need to be realistic. We recommend that you do not 'waste' a preference by naming a school at which your child is unlikely to be offered a place.

Your preference schools can be in Royal Greenwich or in other areas, but not independent schools. If you wish to apply for schools in other areas, you should contact the local authority in which the school is situated for details of their procedures and timetables.

You do not have to list six schools, but the more schools you list, the better your chances of being offered a place at one of them.

Please do not list a school more than once. Your child can only be considered once for each school, so any duplicate lower preferences will be deleted.

If you are applying for a place at Bannockburn, Heronsgate, Invicta, James Wolfe, Plumcroft, St Thomas a Becket RC or Windrush Schools, you may not specify which site you would prefer your child to attend. For further information on how decisions are made for schools split over two sites, please see page 49. As any preference may be offered, you should not name a school that you do not wish your child to attend.

While there is no guarantee that your child will be offered a place at any of your preference schools, we recommend that you include schools nearest to your home address. If you do not, and it is not possible to offer you one of your preferred schools, your child may be allocated a school much further away.

Please make sure that you have ranked your preferences in the order you genuinely want them to be considered. Any changes you wish to make to your preferences after the closing date will only be considered once all applications, including those submitted late, have been processed. This is likely to be from June 2023 onwards.

Offer of a place

Each of your preferences will be considered individually under each school's admission criteria.

If more than one offer can be made from your list of preferred schools, we will check your application to see which one is ranked highest and offer you that place. If only one school can be offered from your list, this is the school we will offer. Any schools listed as a lower preference will be automatically withdrawn so that these places can be offered to other applicants.

If it is not possible to offer any of your preference schools, your child will be allocated a place at the nearest school with a vacancy. Please bear in mind that the allocations process is based solely on distance. This means your child could be allocated a place at any school.

If you applied online, you can log on to eadmissions.org.uk during the evening of 17 April 2023 to view the outcome of your application.

Go to eadmissions.org.uk to see the outcome of your application.

Accepting the offer

If your child is offered a place at a preference school, we will assume that you wish to accept this offer and record this as such. In the unlikely event that you do not wish to accept the offer, you will need to let us know. You can do this by emailing us at school-admissions@royalgreenwich.gov.uk.

If you have been allocated a school, you will need to let us know if you wish to accept or decline this offer. The simplest way to do this is by emailing us at school-admissions@royalgreenwich.gov.uk.

Alternatively, if you applied online, you can respond via the eadmissions portal at **eadmissions.org.uk** or if you applied using the paper form, complete and return the reply slip attached to your notification letter.

You need to respond by 2 May 2023. If you do not respond by this date and we can show that every



reasonable effort has been made to contact you, the offer will be withdrawn.

If you do not accept the offer, you will need to confirm what alternative arrangements you are making for your child's education.

Deferred entry

If you feel that your child is not ready to start school in the September following their fourth birthday, you can arrange for your child to attend part-time until they reach statutory school age, or defer the date that your child is admitted to the school until later on in the Reception year. If your child's entry is deferred, the school must hold your child's place and not offer it to another child.

If you wish to defer your child's entry, you will need to confirm this with the primary school where your child has a Reception place. You also need to confirm this with the early learning provider so that your child can continue to receive their free early learning entitlement.

Admission of children outside their normal age group

If you would like to request for your child to be educated outside their normal age group, you must still make an application for a school place. You will need to put your request to us separately, in writing. You may also provide supporting documentation, should you wish to do so.

The admission authority for each of your preference schools will make a decision based on the individual in line with current DfE guidance. They will take account of your views; information about your child's academic, social and emotional development; their medical history and the views of a medical professional, if applicable, and whether they have previously been educated outside their normal age group. The admission authority will also take into account the views of senior staff within the school and other professionals.

Current DfE guidance does not suggest that children who are already attending school are educated outside of their normal age group purely on the basis of them not attending an education setting during the COVID-19 pandemic.

You will be advised, in writing, of the decision regarding which year group your child should be admitted to and the reasons why this decision was reached. If your child is summer born and the admission authority has agreed that they can be educated in a younger year group, you will need to re-apply for a place for September 2024. As there is no guarantee that it will be possible to offer your child a place at a particular school, you are advised to have alternative arrangements in place.

If the admission authority does not agree to your request for your child to be educated outside the normal year group, there is no formal right of appeal.

To obtain a copy of the Department for Education's advice on the admission of summer born children, go to gov.uk/schools-admissions

Late applications

Applications received after the closing date but by 11 February 2023 may be treated as being late with 'good cause', if family or other circumstances made it impossible to apply by the closing date. An application submitted late with 'good cause' is treated at the same time as those applications submitted on time. Examples of 'good cause' include where a single parent or carer has been seriously ill during the application period, there has been a recent death in the family, or if a family has just moved into the area.

You need to state the reason you are applying late, providing documentary evidence where possible. We can then assess whether your application should be treated as late with 'good cause'.

Late applications, received by 10 February 2023, that are not late with 'good cause,' and any applications submitted after this date, will be considered from June 2023 onwards.

If you are submitting your application after this date, your application will be considered as an in-year application. Please refer to page 66 on how to make an in-year application.

Waiting lists

Waiting lists are maintained in the same order as the published admission criteria. Priority is not given on the basis of when a child's name was added to the list or whether an offer of an alternative school has been accepted. This means that a child's position on a school's waiting list can move up or down the list.

Your child's name will automatically be added to the waiting list for any school you listed as a higher preference than the school offered. This also applies if you are not offered any of your preference schools.

To use our online waiting list checker for academies and community schools, go to **royalgreenwich**. **gov.uk/admissions**. Voluntary aided schools can be contacted directly for details of their waiting lists.

If you do not want your child's name added to a school's waiting list, you will need to let us know. You can do this by emailing us at school-admissions@royalgreenwich.gov.uk.

Most schools maintain a waiting list until the end of August 2024. If you would like your child's name to remain on the waiting list for the following academic year, you will need to re-apply.

Please check individual school's arrangements for further information.

Appeals

You have the right to appeal against the decision not to offer your child a place at any school you listed as a preference. However, we expect that you will only appeal for a place at a higher preference school.

With regard to Bannockburn, James Wolfe and St Thomas a Becket RC Schools, you may only appeal if your child has not been offered a place at the school. There is no right of appeal against the decision not to offer a place at a particular site.

If you applied for a place at Heronsgate, Invicta, Plumcroft or Windrush Schools and your application was considered under the distance criterion, you may only appeal for a place at the site nearest to your home address.

St Mary Magdalene CE School has similar arrangements. Further information is available from the school.

To appeal go to school admission appeals at royalgreenwich.gov.uk/admissions

If you wish to appeal against a decision not to offer your child a place at a community school or academy, you need to complete our appeal form stating your reasons for appealing against the admission decision. To appeal online and obtain guidance notes on the appeals procedure, go to royalgreenwich.gov.uk/admissions.

If your child has not been offered a place at a voluntary aided school, you will need to complete an appeal form provided by that school.

All appeals are heard by an independent appeal panel in accordance with the Schools Standards & Framework Act 1998.

The law states that infant classes must not have more than 30 pupils. This means that independent appeal panels have limited powers to allow an appeal.

Of the 19 appeals for primary community schools and academies for entry in September 2022, none were successful

The deadline for submitting an appeal form is 15 May 2023, so that hearings can take place in June and July. If you submit an appeal form after this date, it is likely that your appeal will not be heard until the following September.



In-year admissions and school transfers

The following information only applies if your child was born before I September 2018. In-year applications for the academic year 2022/23 opens on I July 2022.

In-year admissions

You will need to complete an in-year primary application if you would like to apply for a place at a Royal Greenwich community school or academy. To apply online and see a flow chart of the in-year admissions process, go to

royalgreenwich.gov.uk/admissions. If you would rather complete a paper form, please email school-admissions@royalgreenwich.gov.uk. We will email the document to you, for you to print off and complete.

Admission decisions are made using the criteria set out in our booklet Primary Schools in Royal Greenwich 2022/23. Further information on how to apply is available from page 60. A PDF copy of the booklet is available at royalgreenwich.gov.uk/admissions under archive.

If we are unable to offer a preference school and you live in Royal Greenwich, your child will be allocated a place at the nearest school with a vacancy in the relevant year group. In some instances, we may offer an alternative education placement if it is best suited to your child's needs.

If you would like to apply for a place at a foundation or voluntary aided school in Royal Greenwich, you will need to apply directly to the school. If you would like your child to be considered for schools in other areas, you need to contact the local authority in which the school is situated to find out how to apply.

School transfers

Changing schools can be disruptive and may not be in your child's best interests. We recommend that, before requesting a transfer, you discuss your reasons with senior staff at your child's current school. They will be happy to discuss your concerns and help resolve any issues.

Fair Access

We operate a Fair Access system so that children with a history of challenging behaviour and vulnerable children are offered a school place as quickly as possible.

Our Fair Access Panel meets on a fortnightly basis and consists of representatives from Royal Greenwich primary schools, the local authority and other agencies which support children and their families. The panel considers all information available and the child's individual circumstances to make an informed decision as to which school would best meet the child's needs.

Children placed through our Fair Access system take priority over children on a school's waiting list and those awaiting an appeal.

To obtain a copy of our Fair Access protocol and factsheet go to royalgreenwich.gov.uk/admissions

Additional information

We offer a range of services to assist children in getting the best out of their education. The following section gives brief details of some of these support services and where to go for further information.

Extended schools childcare

Extended schools childcare is care for schoolaged children, and supports parents and carers so that they are able to work or attend education or training. It includes breakfast clubs, after school clubs, registered childminders and holiday play schemes.

Breakfast clubs offer children the opportunity to play, meet friends and have breakfast before school in a supervised setting. Most Royal Greenwich schools can offer children access to a breakfast club. They usually open at 8am (although some start earlier) and are only available during school term time. Breakfast clubs can be based at a school site or in other local premises and may have children from more than one school attending. Formal supervised escort arrangements will be in place to ensure that children arrive safely at their own school if the club takes place somewhere else.

After school clubs offer children the chance to play, do their homework and relax with friends in a supervised setting. Most Royal Greenwich schools can offer children access to an after school club, on-site or at a nearby venue. After school clubs start at the end of the school day, when younger children are collected from their teacher and older children make their way to the play club. All children attending a club that is not on their school site will be transferred by a formal supervised escort.

Registered childminders can offer a before school, after school and holiday childcare service, in a home setting that has been assessed to ensure it is safe for children. They can care for school-aged children and their younger siblings in one place and may be able to provide extended hours of care. Registered childminders have undertaken training and can offer a flexible childcare service.

Holiday play schemes offer day care for children of

school age during the holidays. They usually open at 8am and close at 6pm, although times can vary.

Further information about all the extended school childcare services in Royal Greenwich, including the schools that they deliver to and collect from, registered childminders and childminder places, and holiday play schemes is available on our website.

Alternatively, to find out more contact the Families Information Service at fis@royalgreenwich.gov.uk or on 020 8921 6921

Free school meals

All children in Reception, and Years 1 and 2 are entitled to a free school meal. Contact your child's school for further information.

If your child is in Year 3 or above and you receive a qualifying benefit, your child may be eligible for free school meals. The qualifying benefits are:

- Income Support
- Income-based Jobseeker's Allowance
- Income-related Employment and Support Allowance
- Support under part six of the Immigration and Asylum Act 1999
- Child Tax Credit only (provided you are not entitled to Working Tax Credit and your annual income does not exceed £16,190)
- Pension Credit Guarantee
- Universal Credit with an annual net income of no more than £7,400
- Working Tax Credit run-on (paid for four weeks after you stop qualifying for Working Tax Credit)

You may also be eligible for free school meals if you have nil recourse to public funds (NRPF). Please contact the NRPF Team who are able to provide statutory services to Royal Greenwich migrant residents who are experiencing destitution. For more information, please call the Contact and Assessment Team on 0208 921 2304 or email AOPS.Contact.Officers@royalgreenwich.gov.uk and cc Nilrecourse@royalgreenwich.gov.uk



31 March 2018 they should continue to receive free school meals until the end of the universal credit roll out period, and then until their phase of education ends. This covers until at least Summer 2023, and applies even if where family circumstances change and your child would no longer meet the eligibility criteria. This does not mean that a sibling joining the school is automatically eligible. You will need to apply for them.

For further details, contact the Pupil Benefits section at pandsbenefit@royalgreenwich.gov.uk or call 020 8921 2570

School milk

Many primary schools provide one third of a pint of milk to their pupils. Your child will get this free if you are in receipt of either Income Support or Incomebased Jobseeker's Allowance. Contact your child's school for further details.

Travel assistance

All children and young people under the age of 19 who are in full-time education can travel free on London buses and trams.

For details about eligibility and application forms, please go to Transport for London's website at tfl. gov.uk or contact the Oyster Card helpline on 0343 222 1234.

The majority of children with special educational needs and disabilities (SEND) do not receive specialised travel assistance from Royal Greenwich. It is expected, wherever possible, that parents of children with an Education, Health and Care Plan (EHCP) will make arrangements for their child to attend school in the same way as for parents of children without an EHCP, as this is an important factor in developing the child's independence, social and life skills.

Travel assistance to and from school may be provided for children with an EHCP who are unable to use public transport because of their special needs. We may also offer travel assistance to children where a medical condition prevents them from using public transport.

In exceptional circumstances, children who do not have an EHCP or a medical condition may also be entitled to travel assistance.

To obtain a copy of our school travel assistance policy, go to royalgreenwich.gov.uk/ schooltravelassistance.

If you have any further queries, contact our SEND Travel Assistance Service at SEND. travelassistance@royalgreenwich.gov.uk or 020 8921 8029

Special educational needs and disabilities

Most children with special needs will not have an Education, Health and Care Plan (EHCP), and so will apply for a primary school in the same way as any other child starting school.

We provide a range of specialist services to support children with special needs in our schools and they achieve excellent outcomes.

We also have mainstream schools with Designated Specialist Provision (DSP). Children spend some of their time in the DSP, depending on their needs, accessing the specialist resources within them. Depending on the area of need, different professionals will be on site to deliver support.

We have DSPs in primary schools for children with Autistic Spectrum Disorders (ASD), and for children who are deaf or have a hearing impairment.

Children do not require an EHCP to obtain a place in a DSP. Applications for this type of provision should be made in exactly the same way as described in this booklet, but with a clear reference to medical or social care needs and a statement that this is a DSP application in preference reasons. Evidence to support the application should be provided in the same way.

Reception Year DSP places are considered by the SEND Admissions Panel and parents will be informed of the outcome on 17 April 2023, as described earlier in this booklet.

Our Local Offer sets out the services for children

with special needs and disability that are available in their school or area. As support services may differ between boroughs, we advise you to consider the Local Offer for the borough in which schools are based before deciding on your preferences.

To help you consider options for your child starting primary school, and for information on SEND admissions criteria, go to

royalgreenwich.gov.uk/localoffer.

Some children with very complex needs, who have an EHCP, attend special schools.

The primary special schools in Royal Greenwich are:

Waterside School

Robert Street, SEI0 7NY

020 8854 6259

meicgriffiths@imperium.greenwich.sch.uk

Principal: Meic Griffiths

Age range: 5-11

Partial physical access

A special school for children with social, emotional and mental health difficulties.

Willow Dene Primary School

Welton Road site

Welton Road, SE18 2|D

020 8854 9841

wdcontact@willowdene.compassps.uk

Headteacher: Rachel Harrison

Age: 3-11

Full physical access

A nursery and special school for pupils with profound learning difficulties, sever learning difficulties, ASD and physical disability.

Places are allocated to these schools via the SEND Admissions Panel.

For more information about special needs provision, contact our Special Needs Service at special-needs@royalgreenwich.gov.uk or 020 8921 8029.



Neighbouring authorities

Bexley School Admissions Team

Civic Offices, 2 Watling Street, Bexleyheath DA6 7AT bexley.gov.uk schooladmissions@bexley.gov.uk 020 8303 7777

Bromley School Admissions Team

Civic Centre, Stockwell Close, Bromley BRI 3UH bromley.gov.uk school.admissions@bromley.gov.uk 020 8313 4044 Monday to Friday, midday to 3pm

Kent Fair Access Department

Sessions House, County Hall, Maidstone ME14 1XQ kent.gov.uk/schooladmissions kentonlineadmissions@kent.gov.uk 030 0041 2121 Monday to Friday 9am to 5pm

Lewisham Admissions and Fair Access Team

Laurence House, Catford SE6 4RU lewisham.gov.uk secondaryadmissions@lewisham.gov.uk (secondary Year 7 entry) primaryadmissions@lewisham.gov.uk (primary Reception entry) schooladmissions@lewisham.gov.uk (in-year admissions and general enquiries) 020 8314 8282 Monday to Thursday, 9am to Ipm

Useful contacts

Coram Children's Legal Care

Coram Community Campus, 48 Mecklenburgh Square, London WCIN 2QA childlawadvice.org.uk 0300 330 5485

Department for Education

Sanctuary Buildings, 20 Great Smith Street, London SWTP 3BT education.gov.uk 0370 0002 288

Education and Skills Funding Agency

10 Victoria Street, London SW1H 0NN gov.uk

Local Government Ombudsman

PO Box 4771, Coventry CV4 0EH lgo.org.uk 0300 0610 614

Office of the Schools Adjudicator

Bishopsgate House, Feethams,
Darlington DLI 5QE
education.gov.uk/schoolsadjudicator
01325 340 402

Southwark Diocesan Board of Education (Church of England)

48 Union Street, London SET ITD education.southwark.anglican.org 020 7234 9200

Southwark Schools Education Committee (Roman Catholic)

St Edward's House, St Paul's Wood Hill, Orpington BR5 2SR educationcommission.org.uk 01689 829 331

70

The information contained in this booklet was correct at the time of going to print. Royal Greenwich reserves the right to make changes to what is published on our website at royalgreenwich.gov.uk/admissions.





Children's Services

Admissions Service | The Woolwich Centre | 35 Wellington Street | SE18 6HQ | school-admissions@royalgreenwich.gov.uk | Contact Centre: 020 8921 8043

